

# Interrupted User Experience

Add a Dose of Reality To Usability Testing







User Researcher Meta TONY



User Researcher Progressive

01

02

03

04

WHAT?

Find out what exactly is it.

WHY?

Discover why it is important.

HOW?

Understand how to perform it.

WHEN?

Uncover when to run it.

# O1 WHAT

Find out what it is





Interrupted user experience frames usability test scenarios with distractions and interruptions.

This leads to a deeper line of questioning and exponentially increases the accuracy of your user research conclusion or findings.

Don't worry we will tell you why it matters in a moment:)

#### **INVESTIGATES**

Separational research determines typical user distractions that occur during the usage of an app, website, device or service

### **SEPARATES**

It separates distractions from tasks

#### **FRAMES**

Then it frames them into usability test scenarios to be added back and measured



# **02** WHY

Discover why it is important







- 1. Increases participant interaction
- 2. More realistic for the user, they get immersed in test reality
- 3. Increases the accuracy of research
- 4. Increases discovery output
- 5. Inspires more product-centric decisions due to realism

## **Mental Models**

The actual product

The creator's model

The customer's model

# O3 HOW

How do you perform Interrupted UX?











**OBSERVATIONS** 

Understand the interruptions and context

**RESEARCH GOALS** 

Understand research goals

**RECRUIT** 

Find specific participants

**METHOD** 

Select appropriate method





- I. Determine persona
- 2. Figure out technical
- 3. Keep culture in mind
- 4. Communicate with participant before the study
- 5. Determine UR method
- 6. Determine scenarios/tasks
- 7. Add interruptions
- 8. Determine measurements



INCREASED TECH ISSUES

Adding in more complication



BALANCED PREPARATION

Not leading, but prepares



MANAGING EMOTIONS

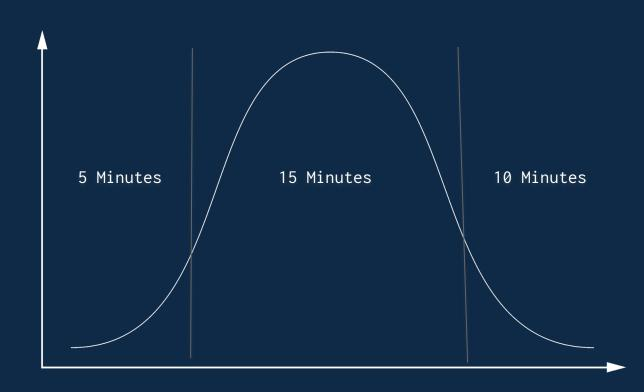
Keeping the participant comfortable because adds stress



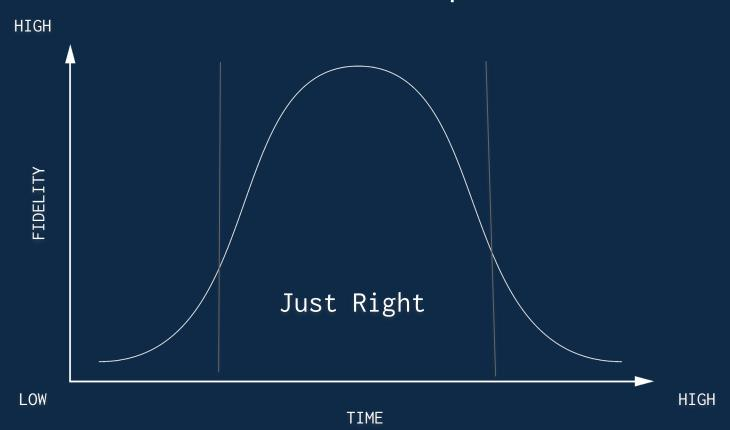
CHOOSING RIGHT INTERRUPTIONS

Select appropriate method

## **Story Curve**



## Goldilocks Principle



# 04 WHEN

When is the right time?







- 1. Add supplementally
- 2. Consider it like eye tracking (when needed)
- 3. Think of interruptions as adding something new to your bat utility belt

#### UNEXPECTED

Plan for unexpected path equally

## **MEASURE**

Understand dramatic difference

## RELIABILITY

Increases accuracy and reliability of user research

### **ENGAGEMENT**


Increased engagement from customers and team members



# THANKS!

Do you have any questions?





Eric Meyer - Design in Crisis